# Masello Salon Services of New England SPRING CALENDAR



2022

# ABOUT MASELLO

Masello Salon Services of New England began as a family owned and operated business in the 1920's in a small neighborhood barber shop. Today, as fourth generation, Masello Salon Services has evolved into one of the leading hair care distributors in the North East. We have accomplished this by listening to the people we serve, responding to their needs and delivering service beyond their expectations.

#### OUR EDUCATION

One aspect that sets Masello apart and contributes to our growing success is our devotion to providing various continuing education opportunities to stylists. Each year Masello's Education Department puts together a calendar of various theory, demonstration, hands on and certification classes that focus on areas such as cutting, styling, finishing and color. In addition to the educational calendar, stylists have the chance to further their hairdressing and business skills by attending a wide range of events showcasing an array of national performing artists and motivational speakers.



Ron Baccala Sr.



### FIND US


#### Email:

info@masello.com education@masello.com

Website: www.masello.com www.shopmasello.com

Instagram: @maselloofne

Facebook: MaselloSalonServicesNE



# upcoming event Hair Color New England

May 2nd, 2022 \$99.00

Mohegan Sun

eventbrite.com



# NEXTLEVEL 2022

OCTOBER 24th, 2022 RI CONVENTION CENTER



# **GOLDWELL**.

### KMS Cutting ft. Clare Malarkey

Hands-On Mannequin Included \$199.00

\$199.00

In this class you will shape two styles combining both your shears and a straight razor. Explore with Goldwell National Artist, Clare Malarkey, how to modernize "the shag" while keeping length, and a sectioning pattern that creates tons of movement through channel cutting and disconnection for any bob or pixie.

Date	Time	Location	,	Tool List:		
March 14th	10:00 am - 3:00 pm	RI-A		<ul> <li>Cutting Comb</li> <li>6 Cutting Clips</li> <li>Scissors</li> <li>Razor &amp; Blades</li> </ul>	•	Spray Bottle Blowdryer Styling/Denman Brush Flat brush
	Dimensions of Toning t NEW Colorance Gloss!			Hands-On Mannequin Incl		\$199.00

Continue on with your Dimensions of Light journey, you will learn how to be an expert on toning and customizing the finished results after any lightening service. You will take away formulation tips and tricks for all blondes, warm to cool, to elumenated results! This class will utilize Colorance, ELUMEN, Brighteners and will feature the NEW Colorance GLOSS!

Date	Time	Location	Tool List:
April 11th	10:00 am - 3:00 pm	RI-A	Combs: Sectioning, color and foiling
npin nui			Color Brushes (Various sizes)
			Sectioning Clips
			• Blowdryer
			• Apron

### Blonding & Balayage

Take a systematic approach to the unlimited Dimensions of Creativity! Now that you have mastered the perfect lightening, brightening and toning techniques, uncover the endless opportunities in the hands on workshop. You will learn Dimensional balayage techniques and minimal placement for MAXIMUM results!

Date	Time	Location
June 6th	10:00 am - 3:00 pm	RI-A

#### Tool List:

Hands-On

- Combs: Sectioning, color and foiling
- Color Brushes (Various sizes)
- Sectioning Clips

Mannequin Included

- Blowdryer
- Apron



### Tape-In Certification

Hands-On Mannequin Supplied \$229.00

#### What you will learn:

Product Knowledge

Consultation and Customization Color Matching & Building a hair order Hands-on and interactive full head application Proper placement with all hair extension types Extension focused blending and cutting Proper removal and reapplication Client Maintenance and at-home care

Date	Time	Location
March 21st	10:00 am - 2:00 pm	CT-A
March 29th	10:00 am - 2:00 pm	RI-A
April 26th	10:00 am - 2:00 pm	RI-A

#### Tool List:

- Clips
- Shears (shears will be used on synthetic hair)
- Flat Iron
- Notebook & Pen



### Weft Certification

Hands-On Mannequin Supplied \$349.00

#### What you will learn:

Hands on application, removal and reapplication Complete a full mannequin head using both hand tied and machine weft synthetic practice hair Client consultation and color matching Pricing and creating your orders Product Knowledge Maintenance and at home hair care Cutting and blending

Date	Time		
March 8th	10:00 am - 4:00 pm	RI-A	
March 14th	10:00 am - 4:00 pm	NH	
April 5th	10:00 am - 4:00 pm	RI-A	
April 11th	10:00 am - 4:00 pm	CT-A	
May 17th	10:00 am - 4:00 pm	RI-A	
June 6th	10:00 am - 4:00 pm	CT-A	

#### Tool List:

- Clips
- Shears (shears will be used on synthetic hair)
- Flat Iron
- Notebook & Pen



# LEAF 🥪 FLOWER

### Up Do/Styling Look & Learn

Look & Learn

Complimentary!

From bouncy runway hair to beautiful couture up-dos, learn how you can give clients that perfect photo finished look!

Date	Time	Location
March 28th	10:00 am - 12:00 pm	NH
April 25th	10:00 am - 12:00 pm	CT-A
May 24th	10:00 am - 12:00 pm	RI-A

#### Tool List:

• Notebook & Pen



### Cutting Trends & Techniques

Look & Learn

Complimentary!

Join Leaf and Flower as they share advanced hair cutting techniques and the latest trends in the industry!

Date	Time	Location
March 28th	1:00 pm - 3:00 pm	NH
April 25th	1:00 pm - 3:00 pm	CT-A
May 24th	1:00 pm – 3:00 pm	RI-A

#### Tool List:

Notebook & Pen



### MEN'S CLIPPER CUTTING ft. Justin James

#### Hands-On Mannequin Included


\$199.00

Justin is the owner of Head Rush Salon and Shave. With over 10 years of barbering experience and four years as a hair stylist, he found his niche in men's clipper cutting education for the salon-based stylist. What makes Justin an ideal instructor is the combination of his expertise in barbering, knowledge of hairdresser lingo, and patience as an educator. His unique ability to, "blend the line" of hair dressing and barbering makes him a highly recruited secret weapon for any stylist trying to sharpen their clipper skills.

### You will learn:

What questions to ask for a proper consultation To learn consistency and efficiency Understanding head shape and outline The art of tapering Miscellaneous tricks of the trade

Date	Time	Location
March 28th	10:00 am - 4:00 pm	CT-A
April 18th	10:00 am - 4:00 pm	RI-A
April 25th	10:00 am - 4:00 pm	NH
June 13th	10:00 am - 4:00 pm	RI-A



#### Tool List:

- Clippers
- Clipper attachments
- Thinning Shears
- Cutting Comb
- Barbering Comb
- Hair Clips
- Flat Vent or Denman brush
- Blow Dryer
- Water Bottle



coming soon ...

### MOROCCANOIL

# EDUCATION 2022







\$35.00



### The Best of Calura

Join us as we share the very best Oligo has to offer! Learn about CALURA permanent shine hair colour, CALURA GLOSS demi-permanent liquid hair colour, our vivid FUNKHUE semi-permanent shades, Blacklight lightening system and so much more. You will leave this class with a full understanding of all Oligo products to meet your service and after care needs.

Look & Learn

**Mannequin Included** 

Date	Time	Location	Tool List:	
March 14th	10:00 am - 1:00 pm	CT-A	• Notebook & Pen	
May 10th	10:00 am - 1:00 pm	RI-A		
			Hands-On	\$179.0

### Calura Gloss

#### Hands-On \$179.00 Mannequin Included

Experience the versatility and performance of Calura Gloss and Gloss MEN. With our breakthrough demi-permanent liquid hair colour, you will have the creative tools you need for toning, colour enhancing, white blending, corrective usage and so much more!

Date	Time	Location	Tool List:	
April 4th April 11th	10:00 am - 3:00 pm 10:00 am - 3:00 pm	RI–A NH	<ul><li>Assorted color brushes</li><li>Sectioning clips</li><li>Flat &amp; Curling iron</li></ul>	<ul><li>Blow dryer</li><li>Shears</li><li>Balayage boards</li></ul>
0.1	( D1 11.1 T	<b>5</b> 1	Hands-On	\$179.00

### Calura ft. Blacklight Balayage

Taking an innovative and creative approach to foil and colour placement through classic balayage hair painting techniques. Learn the ins and outs of creative techniques, hair painting and colour foil placements. We will feature our innovative Blacklight lightening system during this class to achieve unique options for customizing all of your blonding services while caring for the hair.

Date	Time	Location	Tool List:
May 16th	10:00 am - 3:00 pm	RI-A	Assorted color brushes     Blow dryer
May 23rd	10:00 am - 3:00 pm	CT-A	Sectioning clips     Shears
-	_		• Flat & Curling iron • Balayage boards

### Ouidad THE CURL EXPERTS® Certification

For over 35 years Ouidad has been educating stylists nationwide on how to approach curly hair from a place of confidence and creativity.

Ouidad Certification is a two-day interactive and immersive program, guiding you through the defining qualities of becoming a Ouidad Certified Stylist. The course learning includes our exclusive proprietary techniques: Carving & Slicing®

Sliding Gradation™

Rake & Shake® techniques.

#### KEY TAKEAWAYS:

The Ouidad Consultation Anatomy of Curly Hair Signature Cutting & Finishing Techniques Business Building

#### Certification

\$999

Date	Location
March 13th	Toni & Guy Academy, Braintree, MA
March 14th	Toni & Guy Academy, Braintree, MA

\*This is a two day certification – attendees are required to attendee both days.

\*\*Live models, mannequins, and lunch are provided by Ouidad

#### Attendee Requirements:

- Minimum of 3 years salon experience
- Work in a Ouidad retailing Salon
- Completion of Curl Lab Program
- Completion of Curl Confidence Course

#### Register Directly At:

• ouidadeducation.com









40 The Shag

#### Hands-On Mannequin Included

\$249.00

Whether full and round or lean and airy, the SHAG haircut is back! This cut's extreme versatility, from lengths to fringes and finishes, allows for endless out-comes. In this class, we're taking the classic shag and re-envisioning it for today's modern salon clients.

### Key Takeaways:

Discovery of Skull and Face Shape Focusing In on Round or Square Shapes with Layering Techniques Body Position Selecting the Right Tools for the Job Sectioning & Cutting Techniques Diffusing and Hand Styling Finishing Techniques Product Selection

Date	Time	Location
Mar 21	10:00am – 3:00pm	RI-A

#### Tool List:

- Scissor
- Razor
- Cutting comb
- Water bottle
- Section clips
- Blow dryer with nozzle
- Diffuser
- Flat iron

#### More dates to come!





### Cutting ft. Julian Normand

Learn a new hands-on cutting volume technique for fine to medium hair. Learn how to frame the face without removing weight at the ends.

Hands-On \$1 Mannequin Included		59.00
Date	Time	Location
March 7th	10:00am – 4:00pm	RI-A
April 4th	10:00am - 4:00pm	CT-A

#### Tool List:

• Clippers

•

- Clipper attachments
  - Thinning Shears
- Cutting Comb
- Hair Clips
- Flat Vent or Denman brush
- Blow Dryer
- Water Bottle
- Barbering Comb

### About the Artist

A graduate from the Paul Mitchell school, Julian has a passion for creating art with hair being the canvas. He loves to educate other stylists behind the chair and is driven to improve himself. Julian believes that every guest who sits in his chair de– serves to feel beautiful. Julian is currently a stylist at the Fringe Hair Design in Woodstock, NY.



1

2

3

4

## Class Terms & Policies

### How To Register

Register directly through your Masello Sales Representative or call the Education Department at 800.828.0030 Register and pay for classes online at www.masello.com/education Classes must be paid in full with a check or credit card at time of registration

#### IMPORTANT

For your financial protection, please do not provide any credit card information via voicemail or email. Must provide email for confirmation and tool list.

### Policies

**Cancellation by Masello:** Customer will receive a full refund in original payment method.

Cancellation by Customer: A Masello educational credit will be issued in the amount of the class.

Customer No Show: No refund or credit will be issued to the customer.

### Terminology

Look & Learn: All classes will include theory / demonstration.Mannequin Included: Students will be supplied with a mannequin to keep.Mannequin Supplied: Students will be supplied with a mannequin for classroom use only.

**Certification:** Students will complete the class and receive a certification of completion from the brand.

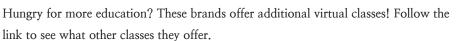
### Locations:

RI-A: Masello Salon Services, 20 Sharpe Drive, Cranston, RI 02920
CT-A: Bella Professional, 825 Cromwell Avenue, Rocky Hill, CT 06067
NH: Salon 1827, 224 N Broadway STE B3, Salem, NH 03079

\*Please note that dates, locations, class formats and times are all subject to change.

\*\* Masello Salon Services is not responsible for any typographical errors.

# VIRTUAL EDUCATION OFFERINGS



R+CO

https://edu.randco.com/

### MOROCCANOIL

https://moroccanoilprofessionals.com/product-category/videos/

### OLIGO

https://oligoprofessionnel.com/pages/education

### HOTHEADS

https://shop.hotheads.com/pages/education

### KERATIN COMPLEX

https://keratincomplex.com/virtualeducation

### BRAZILIAN BLOWOUT

https://www.brazilianblowout.com/salonpros/free-educational-event-zoom/

### GOLDWELL

https://www.goldwell.com/en-us/education/

### LEAF & FLOWER

https://www.leafandflower.com/salonpros/ free-educational-event-zoom/



# OUR BRANDS

ALURAM BALMAIN BRAZILIAN BLOWOUT CBD DAILY COLOR WOW CRICKET DESIGN.ME EMERA GOLDWELL GOOMEE GRANDE COSMETICS GRYPH & IVYROSE HEMP BEAUTY HOTHEADS EXTENSIONS IGK INSTANT GRATIFICATION KERATIN COMPLEX LEAF & FLOWER MEN-U

MOROCCANOIL OLIGO PROFESSIONNEL OLIVIA GARDEN OSTER OUIDAD PRODUCT CLUB R + CORICA WAX RIKOKO SAPHIRA SKINSAVER STYLECRAFT TANGLE TEEZER TIGI VERB WAHL CLIPPERS WET BRUSH Y.S. PARK ZENAGEN

